

Separator type JK-PS

Type JK-PS separators are designed to separate solids from carrier air in over- or under-pressure systems.

The separator design ensures low pressure loss and unpressurised material separation, making it possible to install the separator directly connected to other equipment, such as compressors and containers.


They are able to separate particles greater than 3 mm, but the max. size is governed by the dimensions of the rotor chamber.

Rotor blades are fitted with vulkolan rubber blades to ensure a seal between rotor and rotor housing.

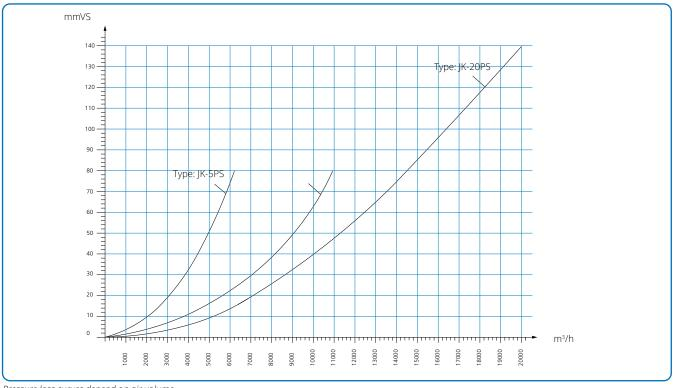
Operating temperature max. +60°C and min. -10°C

Rotor RPM = 18 min⁻¹

The capacities stated are valves from tests with mixed cardboard, paper and corrugated cardboard weighing 40 kg/m³.



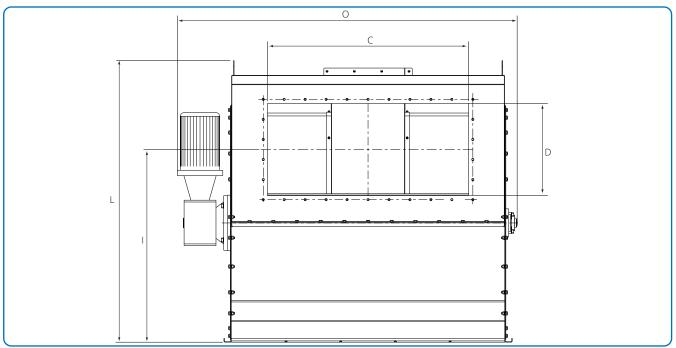
Dimensions											
Туре	Capacity m³/h	Capacity kg/h	min ⁻¹	Max. pressure mmVS	kW	Ampere consumption at 400 V	Weight kg				
JK-5PS	5000	700	16	800	1.5	3.35	242				
JK-10PS	10000	1200	16	800	2.2	4.55	410				
JK-20PS	20000	2500	17	650	4.0	8.40	814				



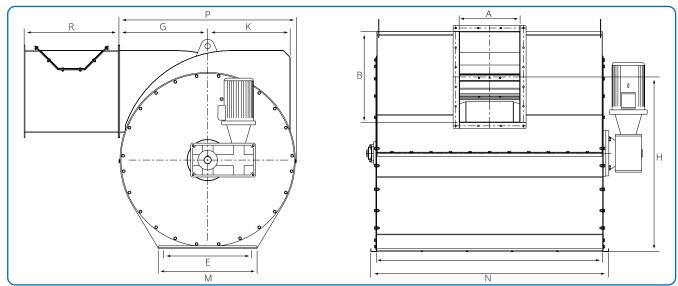
Pressure loss curves depend on air volume.



Separator



Dimensional specifications for lengths are given in the table below.



Dimensional specifications for lengths are given in the table below.

Dimensions																
Туре	A mm	B mm	C mm	D mm	E mm	F mm	G mm	H mm	I mm	K mm	L mm	M mm	N mm	O mm	P mm	R mm
JK-5PS	220	320	600	300	500	750	351	665	630	311	875	586	836	1072	712	500
JK-10PS	220	500	750	400	500	1000	457	814	809	411	1120	580	1082	1372	914	600
JK-20PS	400	600	1100	500	650	1500	655	1162	1057	609	1544	730	1582	1884	1310	700